Wind Loading on Historic Covered Bridges


F. Michael Bartlett

Civil & Enviro. Engg. Western Engineering London, Canada



J. Peter C. King

Boundary Layer Wind Tunnel Laboratory London, Canada

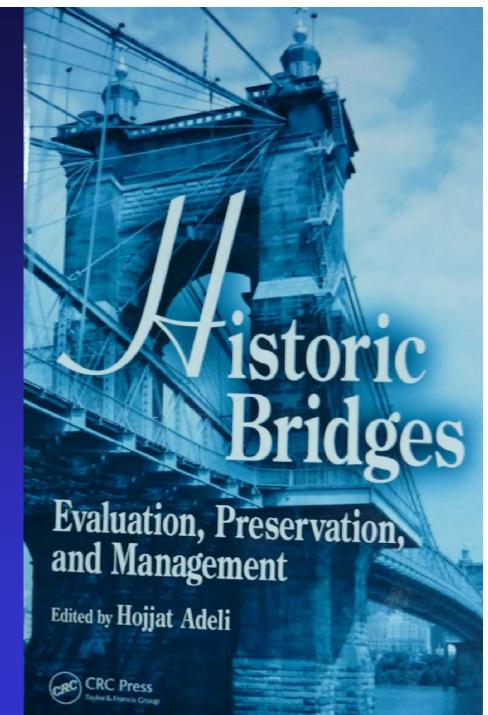


This Afternoon's Roadmap

- Introduction
- Existing Wind Provisions for Covered Bridges
- Wind Tunnel Tests
- Data Analysis
 - "Cladding" (Roofing and Siding) Loads
 - Forces in Main Members
- Conclusions

This project initiated in Ohio...

8th Historic Bridge Conference, Columbus, April 2008



A gap between bridges and buildings...

- AASHTO Guide Specifications for Design of Pedestrian Bridges (1997) specifies 3.6 kPa (75 psf)
 - Seems excessive! May require strengthening end portals with structural steel
- ASCE Minimum Design Loads for Buildings and Other Structures less stringent

Some confusion in practice

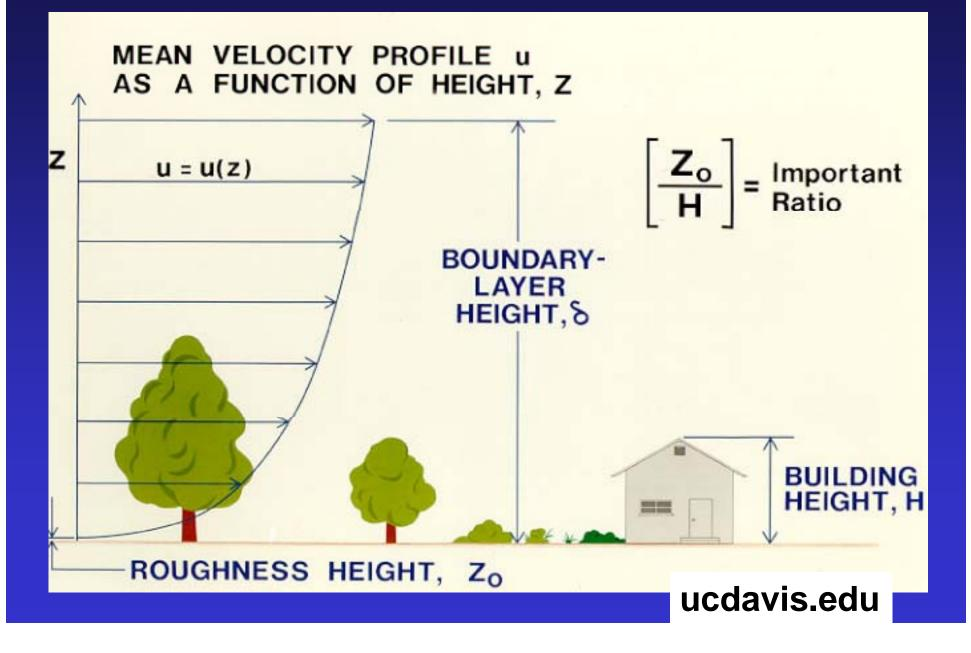
Bridge	Source	Design Load
Burkeville	Lee & Brenner (2008)	0.58 kPa (12 psf)
Hutchins	Bicja (2008)	Walls: +/-1.41 kPa (29 psf) Roof: +0.33/-0.88 kPa (+7/-18 psf)
	AASHTO (1997)	3.6 kPa (75 psf)

Research Objective: What load should be used?

Western's Boundary Layer Wind Tunnel Laboratory



"Boundary Layer"





Maumee River Bridge in tunnel

Getting by with a little help from our friends...

- Hoyle, Tanner & Associates Inc. graciously provided:
 - Drawings of a representative historic covered bridge
 - STAAD computer model
 - Thoughtful feedback and advice throughout the project!



Hutchins Covered Bridge – before rehabilitation

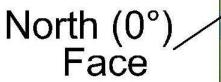
1:40 model by David Mizzen


204 pressure taps in roof, walls, soffit

Proximity Model Disc in WT

Test Program

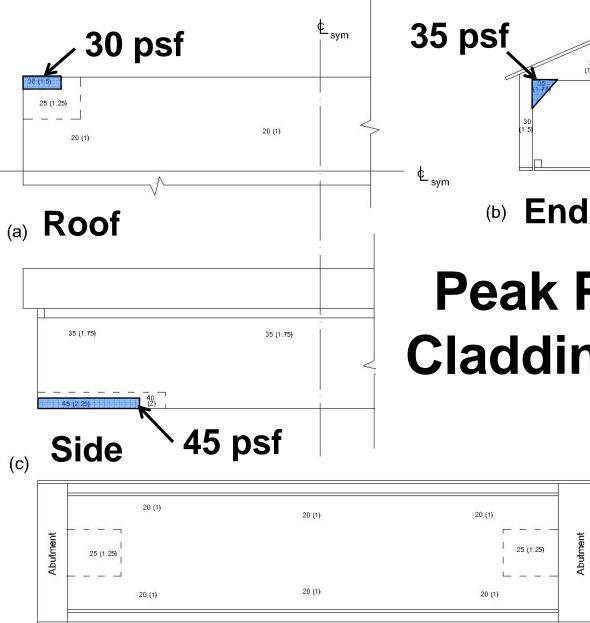
- 10 wind angles
- 3 water clearances
- 3 side opening ratios





Data Analysis

- Cladding pressures
- Main member force effects
- Worst cases for walls with:
 - small openings
 - any water clearance
 - wind from any direction



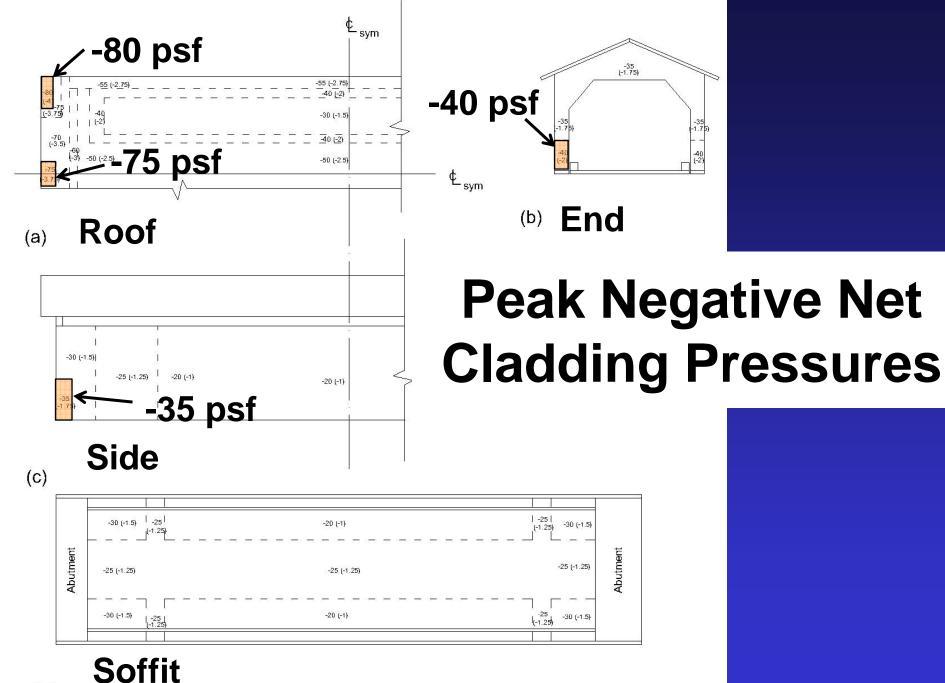
Peak Positive Net Cladding Pressures


30 (1.5)

Abutment

35

(d) **Soffit**





(d)

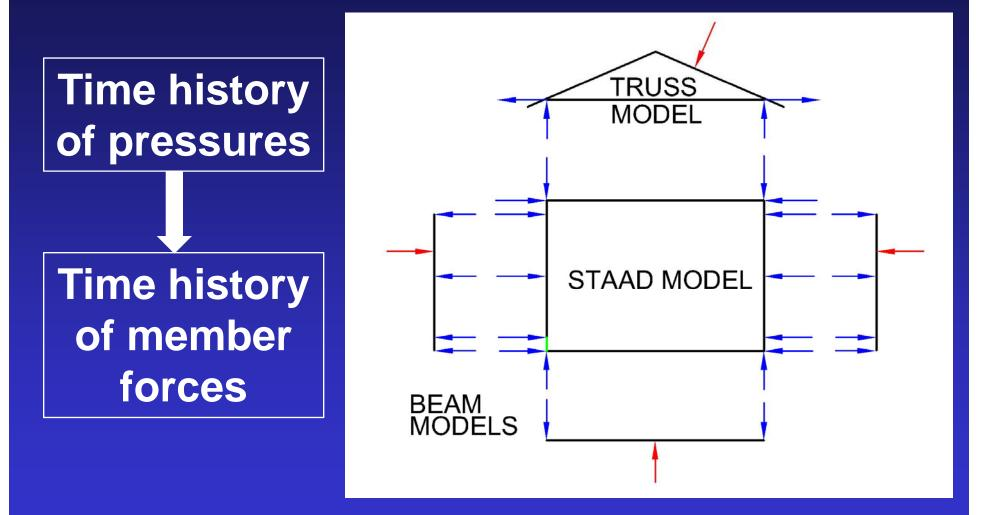
Hurricane Hugo, North Carolina, 1989



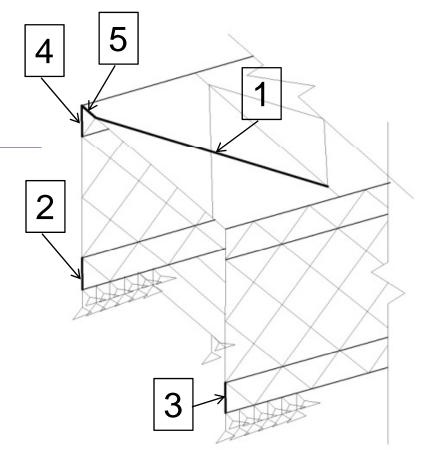
Gable Roof Damaged

Hip Roof Undamaged

Member Forces Analysis



Comparison of Member Forces



Member	<u>WT</u>	<u>WT</u>
(Force type)	AASHTO	ASCE 7
1 (F)	0.56	0.76
2 (M)	0.65	0.84
3 (M)	0.61	0.83
4 (F)	0.67	1.03
4 (M)	0.62	0.70
5 (F)	0.64	0.90
5 (M)	0.66	0 94
Avg.	0.63	0.86

ASCE 7 stringent AASHTO very stringent

Conclusions

- 1. Check main wind-load resisting members using wind loads from ASCE 7 as those specified in AASHTO (1997) are excessive.
- 2. The 3.6 kPa (75 psf) pressure specified by AASHTO is accurate for cladding suctions at the ridge and eave at the end of the roof but is excessive elsewhere.

Paper Available

Mizzen, D., King, J.P.C., and Bartlett, F.M. (2010): "Wind Loading on Historic Covered Bridges". Proceedings of the 8th International Conference on Short and Medium Span Bridges, Niagara Falls, Canada.

Request from: f.m.bartlett@uwo.ca

Acknowledgements

- D. Mizzen and T. Scott, Western Engineering U/G Thesis Students
- J. Bicja, S. James and M. Low, Hoyle, Tanner & Associates Inc., Manchester, New Hampshire
- B. Schmidt, Dillon Consulting Ltd., London, Canada
- Natural Sciences and Engineering Research Council of Canada

Questions?





West Montrose Covered Bridge, Waterloo Region, Ontario (T. Scott photos)

Later: f.m.bartlett@uwo.ca