Concrete Paving Field Inspection Inspector's Workshop

National Concrete Pavement Technology Center

IOWA STATE UNIVERSITY

Institute for Transportation

www.cptechcenter.org





Instructor



Gordon L. Smith, P.E. glsmith@iastate.edu 515-964-2020

Associate Director National Concrete Pavement Technology Center

www.cptechcenter.org



PCC Paving Field Inspection

- Why are we here?
- How do we achieve quality for PCC paving?
- Got a project....Now what?
- What is concrete?
- What kinds of equipment are used?
- What happens before you start paving?
- What happens when you're finally paving?
- What is the inspector's role?
- What about all of the other road building stuff?
- What paperwork?



WHAT KIND OF EQUIPMENT WILL BE USED?



- Subgrade/Base Prep
- Transport Vehicles
- Placement and Consolidation
- Finishing
- Texturing
- Microtexture
- Macrotexture
- Curing
- Sawing
- Sealing















Motor Patrol





Subgrade Trimmer







Roller



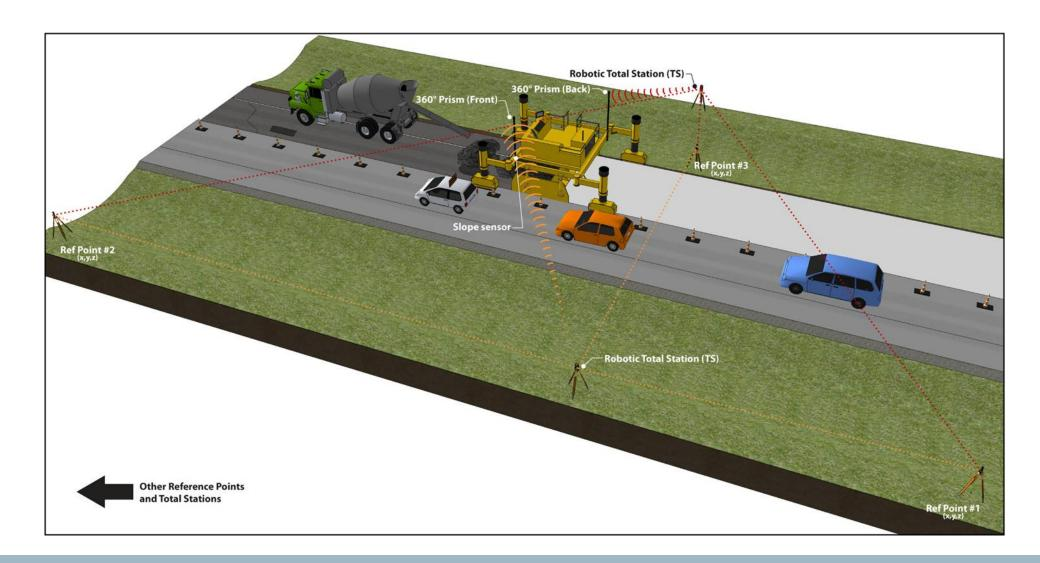


Stringline






Stringless Paving





Stringless Paving









Stringless Paver





Transport





Transport







Transport







Transport





Placing & Consolidating





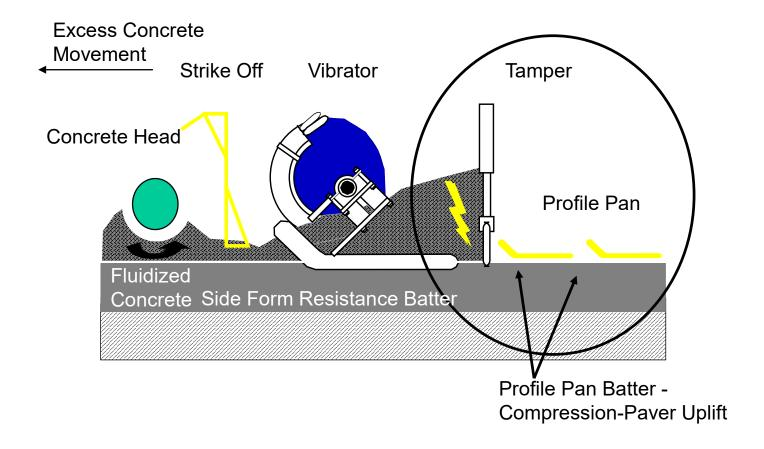


Placing & Consolidating






Extrusion Envelope






Placing & Consolidating






Real Time smoothness device (GSI)







Finishing





Texture





Texture





Curing





Curing



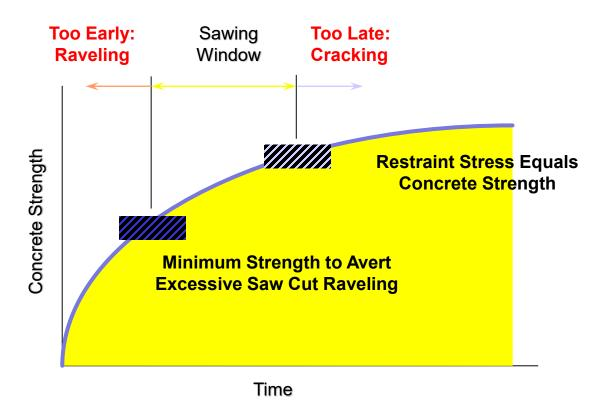


Sawing





Sawing Window






Sawing





Sawing






Sealing





Sealing





Sealing









And finally, the backfill

- Hauling equipment allowed on the pavement after opening strength has been met
- Protect pavement edges from damage (stay away):
 - ➤ loaded trucks
 - > motor graders
 - > rollers





All Kinds of Equipment

